## Minnesota Tribal Housing Partnership

03

Using Self-Governance and Self-Determination to Prevent and End Homelessness for Tribal Nations

### Introductions



#### Facts and Information



**™** Who is an American Indian?

- Generally speaking a person meeting the following qualifications:
  - Someone who has American Indian blood Ancestors must have lived in North American pre-European contact or "discovery"
  - Recognized as American Indian by members of his/her tribe or community (blood quantum or lineal descent classification)

# Some Truths and Misunderstandings

Most of us in America live with enormous misunderstandings about American Indians

□ A Little to no education about the first or Indigenous people

Media shapes perceptions

Reople or culture either romanticized or demonized

#### Historical Facts: Treaties



- Dakota and Ojibwe people were among the first people to Minnesota long before it was called Minnesota, with Dakota people residing here the longest
- Treaties are agreements between self-governing, or sovereign nations, and are still in effect today.

O"Treaties are agreements between selfgoverning, or sovereign nations. Native Nations existed long before the formation of the United States. European powers recognized the sovereign status of Native Nations when they made treaties with us, as did the United States. Article 1, Section 8, of the U.S. Constitution recognizes Indian Tribes as distinct sovereign entities on par with foreign nations."

Quote by Kevin Leecy, Chairman of the Bois Forte Band of Ojibwe and Chairman of the Minnesota Indian Affairs Council

#### More History: Assimilation Campaign


03

Roarding Schools

**Reservations** 


### U.S. Authority Henry Richard Pratt

Our goal is to kill the Indian in order to save the man."



## Loss of Language and Culture:

Carlisle Indian Industrial School



## Carlisle Indian Industrial School 1879-1918

CB

School was industrial

⊠ Boys dug ditches, performed manual labor half the day while girls sewed, cleaned and cooked half the day

## Physical Make-over

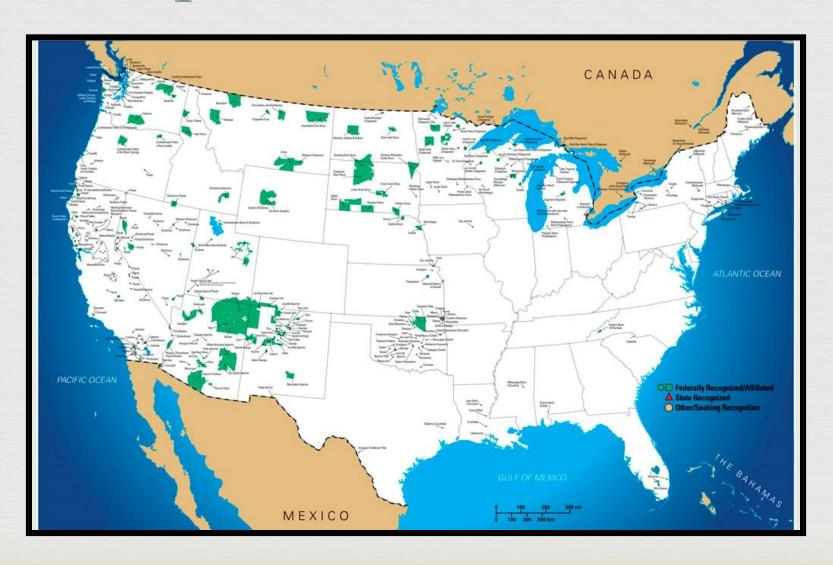


#### Historical Facts on Destruction and Loss

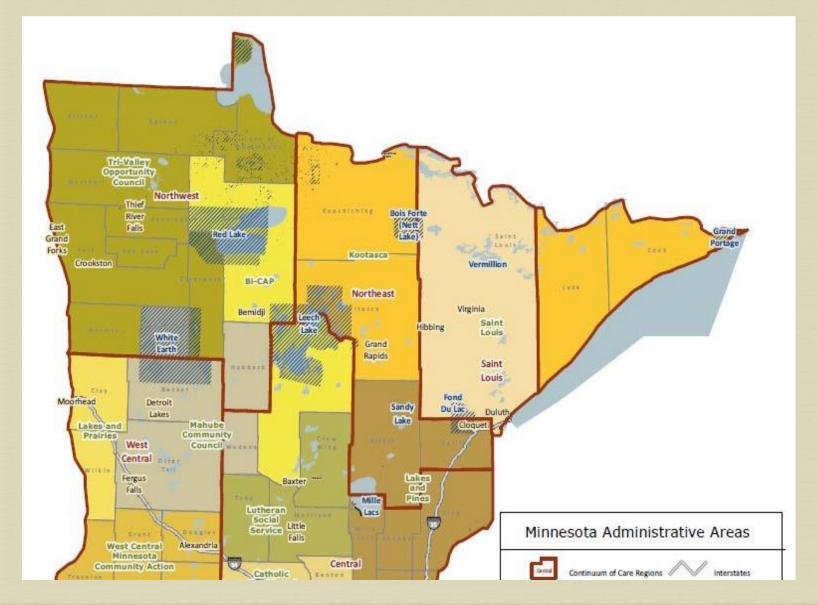
Indian Land Before Colonization



### Map of Tribal Lands Now



#### Native Nations in Minnesota



## Minnesota Indian Population

- 22 percent on Indian Reservations
- 20 percent in Adjacent counties
- 32 percent live in Hennepin and Ramsey County
- 24 percent live elsewhere in the state



# Creation of MN Tribal Housing Collaborative

Reason Formed

Members of Collaborative

# Mission of the Collaborative

The mission of the collaborative: is While honoring tribal sovereignty, we will work together to maximize resources and obtain sustainable housing options through innovative efforts of our tribal governments and communities.

## Highlights of the Collaborative

CB

- Reveryone is an equal partner
- Make the invisible visible
- Rolicies established



#### Solutions Focused

- Work with the Continuum of Cares



## Housing Funding Chart

	Bois Forte	Leech Lake	Fond du Lac	Grand Portage	White Earth	Red Lake	Mille Lacs	Upper Sioux	Lower	Shakopee Mdewakato n	Prairie Island
Emergency Services Program											
Emergency Solutions Grant											
Transitional Housing Program											
Homeless Youth Act											
Long-term Homeless Supportive Services											
Group Residential Housing											
MN Supplemental Aid: Housing Assistance											
SSI/SSDI Outreach, Access and Recovery											
Family Homelessness Prevention and Assistance Program					Sub grantee	Sub grantee					
Housing and Urban Development											

#### State Perspective



Why attend the collaborative meetings

# Wilder Reservation Survey

Why is there a Wilder Reservation Survey

Mow Tribes use the survey

#### What % of respondents were doubled up?

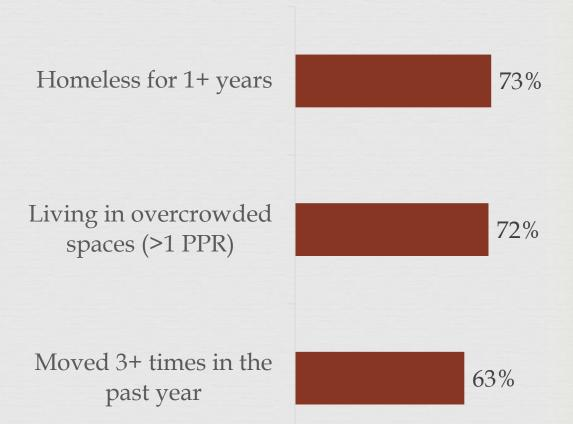
Reservations - Statewide

#### **Housing status**

		Family Type											
		24 or Inger		25 or der	age wi	of any th child ith them	Total						
	N	%	N	%	N	%	N	%					
DUP, hsg not substandard	50	55.6%	209	55.1%	140	58.3%	399	56.3%					
DUP, in substandard hsg	19	21.1%	72	19.0%	53	22.1%	144	20.3%					
homeless	21	23.3%	98	25.9%	47	19.6%	166	23.4%					
Total	90	100%	379	100%	240	100%	709	100%					


#### **Doubled up population**

- Long-term
- Crowded
- Highly mobile



#### **Doubled up population**

- Long-term
- Crowded
- Highly mobile



#### **Doubled up population**

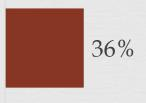
 Two-fifths have recently experienced HUD definition of homeless

Slept in a location unsuitable for habitation (past 6 months)

40%

 Over one-third are unstable in their doubled-up arrangement

Cannot/not sure if they can remain doubled up for another month



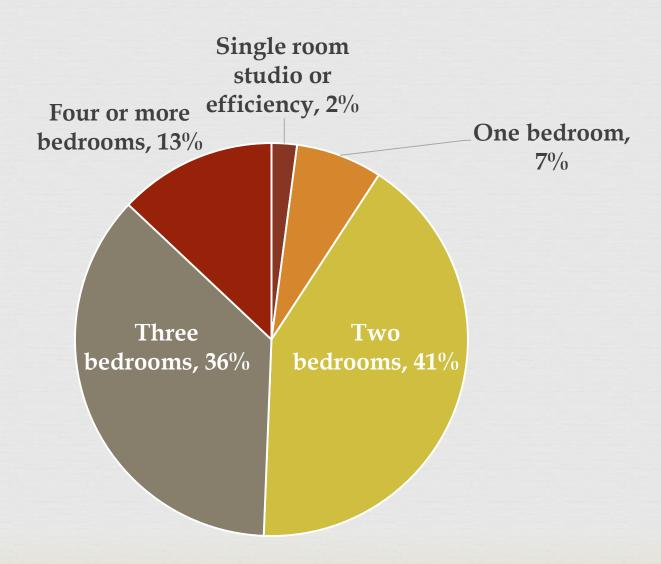
#### How much space do families need?

Reservations - Statewide

#### 50. What size apartment would be big enough to meet your housing needs?

				Fami	ly Type			
		24 or nger		: 25 or der	age wi	of any th child ith them	To	otal
	N	%	N	%	N	%	N	%
Single room studio or efficiency	17	20.0%	66	17.9%	5	2.1%	88	12.7%
One bedroom	30	35.3%	123	33.3%	17	7.1%	170	24.5%
Two bedrooms	26	30.6%	117	31.7%	99	41.4%	242	34.9%
Three bedrooms	9	10.6%	41	11.1%	87	36.4%	137	19.8%
Four or more bedrooms	3	3.5%	22	6.0%	31	13.0%	56	8.1%
Total	85	100%	369	100%	239	100%	693	100%

## Housing needs for families experiencing homelessness on Minnesota's reservations



## Your study tables

#### 64. Are you currently employed (including temp work and selfemployment)?

			Family Type										
		a 24 or Inger	I .	25 or der	age wi	of any th child ith them	,	otal					
	N	%	N	%	N	%	N	%					
Yes	19	21.6%	88	23.6%	55	23.2%	162	23.2%					
No	69	78.4%	285	76.4%	182	76.8%	536	76.8%					
Total	88	100%	373	100%	237	100%	698	100%					

# Statewide study tables (mnhomeless.org)

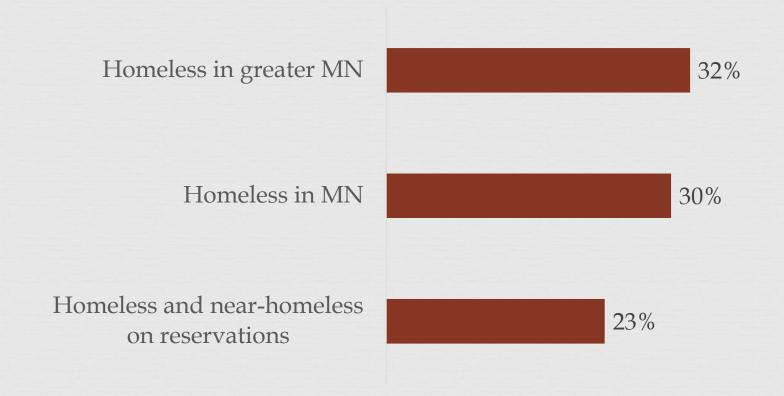
#### 116. Are you currently employed?

	Emergency shelter				Domestic violence shelter Transitional housing						Rapid R	e-housin	g	Non-shelter locations				
	м	ale	Fer	nale	Fer	nale	Male		Female		Male		Female		Male		Female	
By Shelter Type	N	%	N	%	N	%	N	%	N	%	N	%	N	%	N	%	N	%
Yes	381	28.8%	160	21.8%	80	24.9%	244	34.4%	401	40.2%	49	65.7%	94	44.9%	138	19.7%	112	28.0%
No	942	71.2%	573	78.2%	242	75.1%	465	65.6%	596	59.8%	26	34.3%	116	55.1%	562	80.3%	288	72.0%
Total	1323	100%	733	100%	322	100%	710	100%	997	100%	74	100%	210	100%	700	100%	400	100%

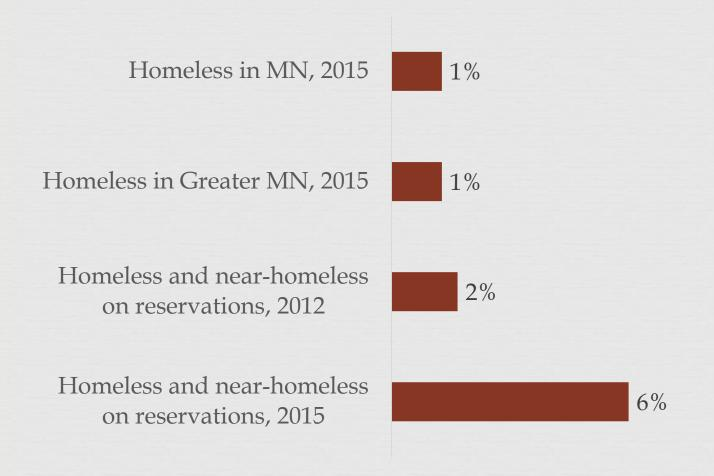
#### 116. Are you currently employed? (continued)

	Greater Minnes				ta		Metro											
	M	ale	Fer	nale	Total		al Mal		Female		Total		Male		Female		To	otal
By Geographic Comparisons	N	%	N	%	N	%	N	%	N	%	N	%	N	%	N	%	N	%
Yes	241	29.6%	308	34.0%	549	31.9%	571	28.7%	539	30.7%	1110	29.6%	812	28.9%	847	31.8%	1660	30.4%
No	573	70.4%	599	66.0%	1171	68.1%	1422	71.3%	1216	69.3%	2638	70.4%	1995	71.1%	1814	68.2%	3809	69.6%
Total	814	100%	907	100%	1721	100.0%	1993	100%	1755	100%	3748	100.0%	2807	100%	2662	100%	5469	100.0%
						_												

#### **Employment rates**



#### Heroin use during the past 30 days



## Myths and Facts

#### 03

- Because of casinos American Indians receive money from the casinos
- Reing doubled up is not considered homeless, it is a cultural value
- American Indians wear costumes to go to powwows
- Tribal nations don't require college education for those who work in social services
- AI/AN people have distinguishing physical characteristics, and you can identify them by how they look.
- MN has 11 federal recognized tribal nations
- American Indians only reside on Reservations
- American Indian and Alaskan Native people are spiritual and live in harmony with nature.
- Rry bread is not a traditional food
- Until recently, the tribes were not eligible applicants for LTH and FHPAP funding

## Questions and Comments



